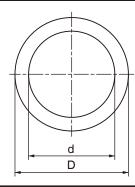
Curved Washer





Unit: mm

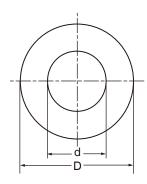
Size No.	(b	Ι)	ŀ	+	
	Basic	Tol.	Basic	Tol.	Basic	Tol.	
MB-4301	4.3	+0.2	6.8	_	1	±0.2	0.15
4302	4.3	+0.3	8	±0.2	1.2	±0.∠	0.3
5011	5		7.9	+0.05 -0.15	1.2	±0.15	0.15
5301	5.3	±0.2	10	±0.2	1.4		0.3
6203	6.2	0	11		1.4	±0.2	0.15
6301	6.3		11		1.5		0.4

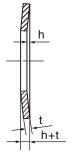
Material = Carbon spring steel Hardness = 40 through 50HRC, Finish = Phosphate coating (ACP)

Notes

Our products with little marketability may not be in stock. When employing our products, consult with us for their availability.

Dish Spring





Unit: mm

	d		D		H (For heavy duty)				L (For light duty)			
Size No.					t		h	h+t	t		h	h+t
	Basic	Tol.	Basic	Tol.	Basic	Tol.	(Approx.)	(Approx.)	Basic	Tol.	(Approx.)	(Approx.)
DB- 4	4.2	+0.3	8	±0.3	0.4	±0.03	0.2	0.6	0.3	±0.025	0.25	0.55
5	5.2		10		0.5		0.25	0.75	0.4	±0.03	0.3	0.7
6	6.2		12.5		0.7	±0.04	0.3	1	0.5		0.35	0.85
7	7.2		14		0.8		0.3	1.1	0.5		0.4	0.9
8	8.2		16	0.9		0.35	1.25	0.6		0.45	1.05	
9	9.2		18		1	±0.05	0.4	1.4	0.7	±0.04 ±0.05	0.5	1.2
10	10.2	+0.4 -0.1	20	±0.4 1.2 1.5 1.5	1		0.45	1.45	0.8		0.55	1.35
11	11.2		22.5		1.2	±0.06	0.5	1.7	8.0		0.65	1.45
12	12.2		25		1.5		0.55	2.05	0.9		0.7	1.6
14	14.2		28		1.5		0.65	2.15	1		0.8	1.8
16	16.3		31.5		1.75	±0.07	0.7	2.45	1.2	±0.06	0.9	2.1
18	18.3	+0.5	35.5		2		0.8	2.8	1.2		1	2.2
20	20.4		40	±0.5	0.5 2 2.5		0.9	2.9	1.5		1.15	2.65
22	22.4		45	_0.0		±0.08	1	3.5	1.75		1.3	3.05
25	25.4		50		3	±0.09	1.1	4.1	2	±0.07	1.4	3.4
28	28.5		56		3		1.3	4.3	2		1.6	3.6
30	31	+0.6	63	±0.6	3.5		1.4	4.9	2.5	±0.08	1.75	4.25
35	36		71		4		1.6	5.6	2.5		2	4.5
40	41		80		5		1.7	6.7	3	±0.09	2.3	5.3
45	46		91		5 :	±0.15	2	7	3.5		2.5	6
50	51	±0.7	100	±0.7	6		2.2	8.2	3.5		2.8	6.3

Material = Carbon spring steel Hardness = 40 through 50HRC, Finish = Phosphate coating (ACP)

Notes

Our products with little marketability may not be in stock. When employing our products, consult with us for their availability.